SARAL ACCOUNTING PACKAGE

MIS REPORTS

Devloped By:

DEEP SOLUTIONS

B/2, MAHALAXMI CENTER, RAMBAUG CROSS ROAD Jagabhai Park, Maninagar, Ahmedabad-380 008 (M): 09898053777 / 07383315626 / 09904554232

Email: care@deepdoftwares.com
Website: www.deepsoftwares.com

MIS REPORT

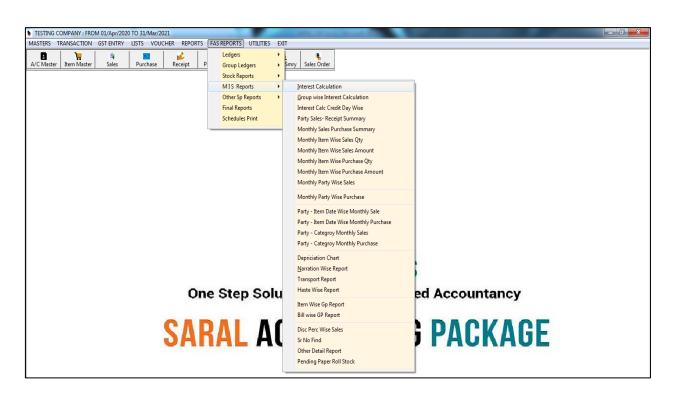
(Managerial information system) આ મેનુ નો ઉપયોગ ભવિષ્ય ના નિર્ણયો લેતી વખતે આ રિપોટો ખુબ મહત્વના છે. જેની અંદર કાયા મહીનાની અંદર કરેલ ખરીદી તથા વેચાણ નો ક્રોસ ટેબ રિપોટ અથવા મહીના ખરીદ વેચાણ ની તુલના નો રિપોટ જોઇ શકાય છે.

(Managerial information system) यह मेनु का उपयोग भविष्य के निर्णय लेते समय ये रिपोट खुब महत्वके है। जिस के अंदर कोनसे महीने के अंदर किये खरीदी ओर बिकरी का कोस टेब रिपोट ओर महीने का खरीदी-बिकरों की तुलना का रिपोट देख सकते है।

(Managerial information system) as the name so are the reports provided under this menu. These reports are very important while taking management decisions for future.

One can view cross tab reports for sales purchase on monthly basis as well as sales purchase comparision on monthly basis.

There are several important reports included in this menu.



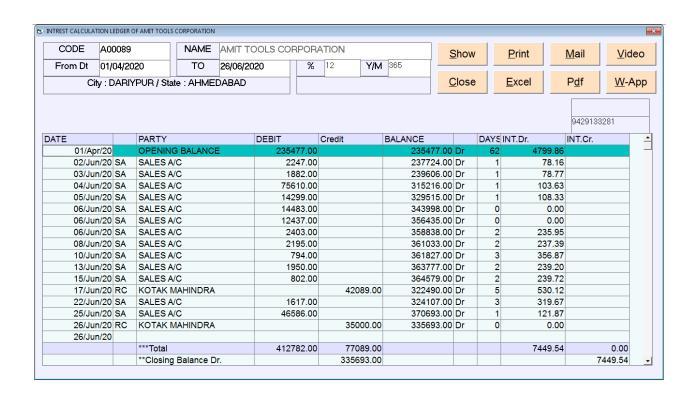
INTEREST CALCULATION

આ ઓપશનનો ઉપયોગ જો કોઇ પાર્ટીને માલ વેચાણ પર રકમની ચુકવણી માટે અમુક દિવસોની કેડીટ આપવામાં આવે અને જો તે રકમ ચુકવણીમાં વિલંબ કરે તો નકકી કરેલી ટકાવારી અનુસાર વ્યાજ ગણવા માટે આ ઓપશનનો ઉપયોગ કરવામાં આવે છે.

માલનાં વેચાણ પર પાર્ટીને રકમની ચુકવણીમાં અમુક દિવસને ક્રેડિટ આપવામાં આવે છે. અને જો રકમની ચુકવણીમાં વિલંબ કરે તો નકકી કરેલ ટકાવારી અનુસાર વ્યાજની ગણતરી કરવામાં આવે છે

जो कोइ पार्टी को माल के बिकरी की रकम कुछ दिनों के लिये केडिट पे दि हो ओर पार्टी वो रकम की चुकवणी पर विलंब करे तो नक्की की गइ टकावारी अनुसार व्याज गिनने में आता है।इस के लिये इस मेनु का उपयोग होता है।

This report gives you the daily product wise interest calculation of a selective account for the given dates.



VIDEO LINK :- https://youtu.be/gQuLKNEnSXw

GROUP WISE INTEREST CALCULATION

આ ઓપશનનો ઉપયોગ આપણા ખાતા નું ગ્રુપ વાઇઝીનતેરેસત ચલચુલાતાનિ જોવા માટે અને તેની પ્રિન્ટ નિકાળવા માટે આ મેનુ નો ઉપયોગ કરવામાં આવે છે.

आ मेनु उपयोग खाते का ग्रुप वाइस Interest Calculation देखने के लिये ओर उसकी प्रिन्ट निकाल ने के लिये इस मेनु का उपयोगग होता है।

इस ओपशन पर कलीक करने से कोनसे ग्रूप का Interest Calculation देखना है। उसको पसंद करके कोनसी तारीख से कोनसी तारीख तक का रिपोर्ट चाहिए। यह पसंद करके Show बटन पर किल्क करने से रिपोर्ट देखने को मिलेगा।

This report gives you the daily product wise interest calculation of a selective account for the given dates for all the accounts lying in the same group which is selected.

CODE 8	\$5	NAME S	UNDI	RY DEBITOR	RS					Sho	W	Print		Mail	Vi	deo
From Dt 0	1/04/2	2020 TO 1	4/11/2	2020	%	5 1:	2 Y	M 365	L	<u></u>	••	Link	_	<u>ivi</u> ali		400
						_		_		<u>C</u> los	е	<u>E</u> xcel		P <u>d</u> f	<u>W</u> -	App
ATE		PARTY		DEBIT		Cred	dit	BALANCE			DAYS	INT.Dr	11	NT.Cr		
																_
		*** A ONE TOOLS CEN	TER													
04/Nov/20	PR	PURCHASE A/C		120950	0.00			120950.	00	Dr	217					
14/Nov/20)										10	397.6	64			
		***Total		120950	0.00		0.00					397.6	64		0.00	
		**Closing Balance Dr.					120950.00									
		•														
		*** A ONE TOOLS CEN	TER													
25/Aug/20	SA	SALES A/C		7682	2.00			7682.	00	Dr	146					
29/Aug/20	RC	HDFC BANK					7600.00	82.	00	Dr	4	10.	10			
16/Sep/20	SA	SALES A/C		985	3.00			9935.	00	Dr	18	0.4	49			
07/Oct/20	RC	HDFC BANK					9800.00	135.	00	Dr	21	68.	59			
14/Nov/20)										38	1.6	39			
		***Total		1753	5.00		17400.00					80.8	37		0.00	
		**Closing Balance Dr.					135.00									
		*** AAI MATA ENTERPR	RISES													
01/Apr/20)	OPENING BALANCE		20926	3.00			20926.	00	Dr						
02/Jun/20	_	SALES A/C		2168	1.00			42607.	00	D-	62	426.	==			

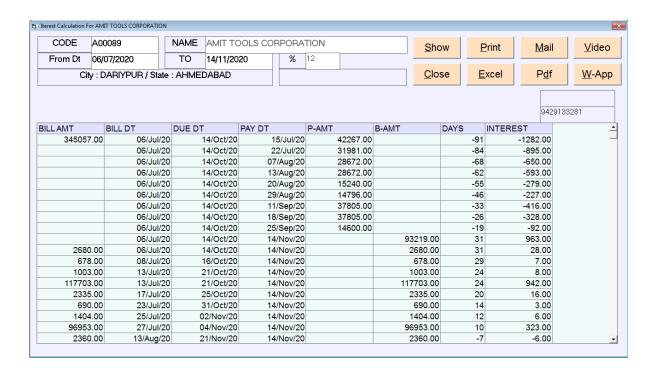
VIDEO LINK :- https://youtu.be/EhwBby9IOF8

INTEREST CALC CREDIT DAY WISE

આ અહેવાલ રસીદ અને ચુકવણીની તારીખની ગણતરી કરે છે.પરંતુ વેચાણ અને ખરીદીની ક્રેડિટના દિાવસો ઉમેરવા માટે પસંદ કરેલી પર્ટીમાંથી વ્યાજની ચૌક્કસ ગણતરી કરવામાં આવે છે.

व्याज की गणतरी का रिपोर्ट नक्की किये गये केडिट दिनों के उपर के बीलों की व्याज गणतरी का रिपोर्ट यहां से निकाल शकते है।

This reports calculates receipt & Payment on date but sales & Purchase on entry date adding credit days in the same to get the exact calculation of interest to be collected from a selected party.



VIDEO LINK :- https://youtu.be/EhwBby9I0F8

PARTY SALES- RECEIPT SUMMARY

આ રિપોટમા કઇ પાર્ટીને કેટલુ વેચાણ કારીયુ અને કેટલાની રિસ્પિટ આવેલ છે. તેનો માસીક તથા વર્ષીક રિપાર્ટ જોવા અથવા તેની પ્રિન્ટ કરવા માટે આ મનુ નો ઉપયોગ કરવામા આવે છે.

इस रिपोट में कोनसी पार्टीको कितने बिकरी किया है। ओर कितनी रिसिट आइ हुइ है। उस का मासीक या वाषीरक रिपोट देखनेके लिए इस मेनु का उपयोग करनेमें आता है।

This reports calculates total sum of amount of sales and receipts from customer and displays it in a summary format.

A businessman can judge at a glance that which customer is at which level that means every customer's opening balance as well as summary amounts of sales and receipts shows that is he paying well as per his sales amounts or not.

From Dat	e To Date	For Party	For City	Show	<u>E</u> xcel	Press F1 Fo	
01/04/2020	14/11/2020			Print	<u>D</u> elete	Alt+S For Sh Alt+P To PRI	
For State	For Item	For Category	For Salesman	Close	P <u>d</u> f	Alt+C To Clo	se Report
				<u>V</u> ideo	<u>W</u> -App	Alt+E To VIE	W In Excel
Code	Party	P SOLUTIONS AT SALES .ENTERPRISE-S- M.ENTERPRISE SHREE DHARNIDHAR CEMENT DEPO UMIYA TRADERS (AM HARDWARE	Op.	Dr	Cr	Bal.	
A00001	DEEP SOLUTIONS	P SOLUTIONS AT SALES ENTERPRISE-S- LENTERPRISE SHREE DHARNIDHAR CEMENT DEPO UMIYA TRADERS	28800.00	0.00	0.00	28800.00	
A00002	VIRAT SALES		160895.00	6823.00	0.00	167718.00	
A00003	B.R.ENTERPRISE-S-		49458.00	306206.00	198974.00	156690.00	
A00004	B.M.ENTERPRISE		125924.00	118741.00	120342.00	124323.00	
A00006	JAY SHREE DHARNIDHA	R CEMENT DEPO	162563.00	184925.00	233673.00	113815.00	
A00007	JAY UMIYA TRADERS		111444.00	80148.00	100793.00	90799.00	
A00008	SHYAM HARDWARE		3601.00	14451.00	0.00	18052.00	
A00009	SHRI LAXMI ELECTRIC S	ALES AND SERVICE	0.00	43278.00	33944.00	9334.00	
A00010	KRISHNA SALES COPOR	ATION	210967.00	103406.00	210967.00	103406.00	
A00011	SHIVAM TRADERS		69717.00	53298.00	65000.00	58015.00	
A00012	MAHALAXMI TRADING	СО	337144.00	68102.00	159718.00	245528.00	
A00013	BHAVANI ELECTRICAL A	ND HARDWARE	47554.00	122296.00	46513.00	123337.00	
A00014	ROYAL TRADING CO		196060.00	477903.00	258307.00	415656.00	
A00015	SHREE CHANDRA TRAD	INC CO	20602.00	0.00	0.00	20602.00	
A00016	SAHJANAND TOOLS & F	IARDWARE	19674.00	142588.00	131160.00	31102.00	
A00017	SHREE CHAMUNDA G.	HARDWARE & TOOLS	315224.00	188293.00	180000.00	323517.00	
A00018	JAY TRADERS		8835.00	3185.00	12020.00	0.00	
A00019	MAHALAXMI ENTERPRI	SE	84165.00	0.00	0.00	84165.00	
A00020	PINDORIA HARDWARE		9613.00	0.00	9600.00	13.00	

MONTHLY SALES PURCHASE SUMMARY

આ ઓપશનનો ઉપયોગ આપણે કેટલું વેચાણ કર્યુ અથવા કેટલી ખરીદી કરી તેની માસિક વાઇઝ રિપોર્ટ જોવા માટે તથા તેની પ્રિન્ટ નિકાળવા માટે આ મેનુ નો ઉપયોગ કરવામાં આવે છે.

માસિક વેચાણ તથા ખરીદીનો રિપોર્ટ જોવા માટે આ મેનુ નો ઉપયોગ કરવામાં આવે છે.

इस मेनु का उपयोग साल दरिमयान कितना खरीद-बिकरी किया गया उसकी मासिक या वार्षिक रिपोर्ट देखने तथा उसकी प्रिन्ट निकालने के लिये इस मेन का उपयोग होता है।

This report gives you sale & Purchase figure in a monthly cumulative method for calculating the gross profit difference monthly of a single click.



MONTHLY ITEM WISE SALES QTY

માસિક કઇ આઇટમનું કેટલું વેચાણ કરવામાં આવ્યું તેની નંગ વાઇઝ રિપોર્ટ જોવા માટે આ મેનુ નો ઉપયોગ કરવામાં આવે છે.

मासिक कोनसी आइटम का कितने नंग की बिकरी की गइ उसकी रिपोर्ट देखने के लि ए इस मेनु का उपयोग किया जाता है।

This Report gives you monthly analysis of item sold to further plan the dead stock level of that item which gives regular turn over the year.

From Date	To Date	For Party	For	City		Show	<u>E</u> xcel	Press F1 For I	
01/06/2020	14/11/2020					<u>P</u> rint	E-Mai <u>l</u>	Alt+S For Show	
For State	For Item	For Category	For Sale	esman		Close	P <u>d</u> f	Alt+C To Close	Report
						<u>V</u> ideo	<u>W</u> -App	Alt+E To VIEW	In Excel
Name		Total 320.00 152.00 27.00	Apr		May	Jun	July	Aug	Sep
O RAJKOTI ORMBA	4	320.00				94.00	70.00	22.00	124.00
00 rajkoti orme	BA	152.00				22.00	22.00	18.00	70.00
000 rajkoti oriv	IBA	27.00				2.00			25.00
OC 14 OIL CAN		27.00 18.00 3.00 12.00 48.00							18.00
1 PALANG BUC		320.00 152.00 27.00 18.00 3.00 12.00							3.00
1 T COCK		320.00 152.00 27.00 18.00 3.00 12.00 48.00 3.00 162.00 1.00 83.00					12.00		
1 ABS BALL COCK	SET	152.00 27.00 18.00 3.00 12.00 48.00 3.00 162.00 1.00 83.00				28.00		8.00	12.00
1 AIR IMPACT WE	ENCH	3.00 12.00 48.00 3.00 162.00				3.00			
1 AIR VALVE		162.00				72.00	10.00	40.00	40.00
1 ALLEN KEY		1.00							1.00
1 BLACK PISTON A	AIR VALVE	83.00					18.00	30.00	30.00
1 BRASS BALL VAI	VE	12.00				6.00		6.00	
1 BRASS BALL VAI	VE	22.00				6.00	10.00		
1 C I TAPER COCK		120.00				42.00	78.00		
1 C.P EX.NIPPLE		72.00				72.00			
1 CLAW HAMMER	R	40.00				40.00			
1 COUPLER		0.30					0.30		
1 COUPLER BLUE		100.00					100.00		

MONTHLY ITEM WISE SALES AMOUNT

માસીક વાઇસ કઇ આઇટમ ની કેટલી કીંમતે વેચાણ કરવામા આવેલ છે તેના માસીક વાઇસ વેચાણ જોવા માટે આ મેનુ નો ઉપયોગ થાય છે,

मासिक कोनसी आइटम की कितने रकम की बिकरी की गइ उसकी मासिक बिकरी देखने के लिए इस मेनु का उपयोग किया जाता है।

This report gives monthly analysis of every item in a single line to know the turn over of each & every item comparatively.

From Date	To Date	For Party	For C	ity	3	<u>S</u> how	<u>E</u> xcel	Press F1 For Alt+S For Show	
01/04/2020	14/11/2020					Print Print	E-Mail	Alt+P To PRIN	
For State	For Item	For Category	For Sale	sman	(Close	P <u>d</u> f	Alt+C To Close	Report
					<u> </u>	<u>√</u> ideo	<u>W</u> -App	Alt+E To VIEW	/ In Excel
Name		Total 13895.68 6954.92 1935.20 1167.52	Apr		May	Jun	July	Aug	Sep
O RAJKOTI ORMBA	4	13895.68 6954.92 1935.20 1167.52 106.20				3967.16	3032.60	948.72	5498.80
00 rajkoti orme	BA	6954.92				960.52	986.48	807.12	3256.80
000 rajkoti orn	1BA	1935.20				165.20			1770.00
OC 14 OIL CAN		1935.20 1167.52							1167.52
1 PALANG BUC		106.20							106.20
1 T COCK		134.52					134.52		
1 ABS BALL COCK	SET	4653.92				2643.20		849.60	1161.12
1 AIR IMPACT WE	RENCH	1935.20 1167.52 106.20 134.52 4653.92 32015.76 4690.50 583.59 2954.72				32015.76			
1 AIR VALVE		6954.92 1935.20 1167.52 106.20 134.52 4653.92 32015.76 4690.50 583.59				2124.00	295.00	1180.00	1091.50
1 ALLEN KEY		583.59							583.59
1 BLACK PISTON A	AIR VALVE	2954.72					679.68	1047.84	1062.00
1 BRASS BALL VA	VE	2246.14				1486.80		759.34	
1 BRASS BALL VAI	VE	13895.68 6954.92 1935.20 1167.52 106.20 134.52 4653.92 32015.76 4690.50 583.59 2954.72 2246.14 3669.80 9737.36 2463.84 3398.40				1026.60	1652.00		
1 C I TAPER COCK		106.20 134.52 4653.92 32015.76 4690.50 583.59 2954.72 2246.14 3669.80 9737.36 2463.84				3299.28	6438.08		
1 C.P EX.NIPPLE		2463.84				2463.84			
1 CLAW HAMMER	3	3398.40				3398.40			
1 COUPLER		9.95					9.95		
1 COUPLER BLUE		805.34					805.34		

MONTHLY ITEM WISE PURCHASE QTY

માસિક કઇ આઇટમનું કેટલું વેચાણ કરવામાં આવ્યું તેની નંગ વાઇઝ રિપોર્ટ જોવા માટે આ મેનુ નો ઉપયોગ કરવામાં આવે છે.

ઉપર મુજબ જ આ રિપોર્ટ નો ઉપયોગ કરવામાં આવે છે. ખરીદી કયા માલની વધારે કરવી તથા કયા માલની ખરીદી ઓછી કરવી તેની માહિતી આ રિપોર્ટ દ્વારા મેળવી શકાય છે.

जिस तरह बिकरी की रिपोर्ट निकाली जाती है उस तरह खरीदी की रिपोर्ट निकालने के लिए इस मेनु का उपयोग किया जाता है।

This report gives you purchase of all item in a monthly manner.

From Date	To Date	For Party	For C	ity	3	<u>S</u> how	<u>E</u> xcel	Press F1 For H	
01/04/2020	14/11/2020					<u>P</u> rint	E-Mai <u>l</u>	Alt+S For Show Alt+P To PRINT	
For State	For Item	For Category	For Sales	man	2	Close	P <u>d</u> f	Alt+C To Close	Report
					7	<u>√</u> ideo	<u>W</u> -App	Alt+E To VIEW	In Excel
Name		Total	Apr		May	Jun	July	Aug	Sep
O RAJKOTI ORMBA	1	300.00						300.00	
O/MS HOSE PIPE	CLIP	100.00							100.00
00 rajkoti orme	3A	300.00						300.00	
000 rajkoti oriv	IBA	50.00						50.00	
1 ABS BALL COCK	SET	Total 300.00 100.00 300.00 50.00 6.00 39000.00 50.00 42.00 50.00 120.00 5.00 10.00							6.00
1 AIR VALVE		300.00 100.00 300.00 50.00 6.00 18.00 50.00 39000.00 50.00 42.00 50.00 120.00 5.00					18.00		
1 BALL COACK		50.00					50.00		
1 BALL PAIN HAM	MER	39000.00						39000.00	
1 BLACK PISTON A	AIR VALVE	50.00						50.00	
1 BRASS BALL VAI	VE	42.00				32.00			10.00
1 CHEKA NUT BA	LL COCK	50.00							50.00
1 CROSS PAIN HA	MMER	120.00				120.00			
1 DANKI DIVALVA	Ц	5.00							5.00
1 GI BEND		50.00 39000.00 50.00 42.00 50.00 120.00 5.00 10.00						10.00	
1 GOLDEN CLAM)	300.00						300.00	
1 HEX NIPPLE		100.00					100.00		
1 HOSE CLIP WHA	TE	5000.00				2000.00	2000.00	1000.00	
1 HOSE COLLER		25.00				25.00			

MONTHLY ITEM WISE PURCHASE AMT

ક્યા આઇટમ ની ખરીદી કયા મહીનામા કેટલી કીંમતે કરવામા આવી છે તેનો રિપોર્ટ જોવા માટે આ મેનુ નો ઉપયોગ થાય છે

कोनसे आइटम की खरीदी कोनसे मास मे कितने रकम की गइ उसकी रिपोर्ट देखने के लिए इस मेनु का उपयोग किया जाता है।

This report gives you monthly cumulative amounts for each item purchased.

From Date	To Date	For Party	For City		<u>S</u> how	<u>E</u> xcel	Press F1 For I	
01/04/2020	14/11/2020				<u>P</u> rint	E-Mai <u>l</u>	Alt+P To PRIN	-
For State	For Item	For Category	For Salesm	an	Close	P <u>d</u> f	Alt+C To Close	Report
					<u>V</u> ideo	<u>W</u> -App	Alt+E To VIEW	In Excel
Name		Total	Apr	May	Jun	July	Aug	Sep
0 RAJKOTI ORMBA		10885.50					10885.50	
O/MS HOSE PIPE C	CLIP	743.40						743.40
00 RAJKOTI ORMB	A	11593.50					11593.50	
000 rajkoti orm	BA	2537.00					2537.00	
1 ABS BALL COCK	SET	Total 10885.50 743.40 11593.50 2537.00 290.56 807.12 1357.00 2301.00 1298.00 5398.50 156.94 5841.00 798.00 495.60						290.56
1 AIR VALVE		Total 10885.50 743.40 11593.50 2537.00 290.56 807.12 1357.00 2301.00 1298.00 5398.50 156.94 5841.00 798.00				807.12		
1 BALL COACK		10885.50 743.40 11593.50 2537.00 290.56 807.12 1357.00 2301.00 1298.00 5398.50 156.94 5841.00 798.00				1357.00		
1 BALL PAIN HAM	MER	10885.50 743.40 11593.50 2537.00 290.56 807.12 1357.00 2301.00 1298.00 5398.50 156.94 5841.00 798.00 495.60					2301.00	
1 BLACK PISTON A	IR VALVE	10885.50 743.40 11593.50 2537.00 290.56 807.12 1357.00 2301.00 1298.00 5398.50 156.94 5841.00 798.00 495.60					1298.00	
1 BRASS BALL VAL	VE	10885.50 743.40 11593.50 2537.00 290.56 807.12 1357.00 2301.00 1298.00 5398.50 156.94 5841.00 798.00 495.60 2354.10			4248.00			1150.50
1 CHEKA NUT BA	LL COCK	156.94						156.94
1 CROSS PAIN HAI	MMER	5841.00			5841.00			
1 DANKI DIVALVAL	I	798.00						798.00
1 GI BEND		495.60					495.60	
1 GOLDEN CLAMP		2354.10					2354.10	
1 HEX NIPPLE		582.92				582.92		
1 HOSE CLIP WHA	ГЕ	20939.10			7009.20	10620.00	3309.90	
1 HOSE COLLER		102.78			102.78			

MONTHLY PARTY WISE SALES

માસ દરમ્યાન કયા પાર્ટીને કેટલા માલની રકમનું વેચાણ કરવામાં આવ્યું તેની રિપોર્ટ જોવા માટે આ મેનુ નો ઉપયોગ કરવામાં આવે છે.

कोनसे मास मे कोनसी पार्टी को कितने माल की बिकरी की गइ उसकी रिपोर्ट देखने के लिए इस मेनु का उपयोग किया जाता है।

Monthly analysis of sales for party to party comparison can be obtained through this report.

From Date	To Date	For Party	For City		<u>S</u> how	<u>E</u> xcel	Press F1 For		
01/04/2020	14/11/2020				<u>P</u> rint	E-Mai <u>l</u>	Alt+S For Sho		
For State	For Item	For Category	For Salesman	5 -	Close	P <u>d</u> f	Alt+C To Clos	se Report	
1 01 010.0	T OF ROLL	1 or emegary	T of Outsoman		<u>V</u> ideo	<u>W</u> -App	Alt+E To VIE	W In Excel	
Name		City	Total	Apr	May	Jun	July	Aug	
A ONE TOOLS CEN	ITER	ANAND	17534.80					7681.80	
AAI MATA ENTERI	PRISES	DAHEJ	184554.07			29842.03	82902.58	23908.56	
AAI MATA SALES (CORPORATION	MUNDRA	59890.60			17228.00	24724.00	9327.90	
AAI SONAL CEME	NT DEPOT	VARMANAGAR	28778.85					14974.70	
AARVI ENTERPRIS	E	BHACHAU	6409.10						
ABAD TOOLS CEN	TRE	ANAND	13614.31				13614.31		
ABURAJ BUILDING	MATERIAL	BHILADI	35765.78			17501.86	18263.92		
ADVANCE TOOLS	AND HARDWARE	VADODARA	13015.40					6136.00	
AGRAWAL ENTER	PRISE	MUNDRA	57301.42				53596.82		
AGRI BUSINESS CI	ENTER	RANCHHODPURA	18310.48			11294.57	7015.91		
AJIT TOOLS & HAF	RDWARE MART	AHMEDABAD	6556.08						
AJWA TRADERS		PALANPUR	27555.36						
AKASH AGENCY		DARIAPUR	12073.16				4035.60	6513.00	
AKSHAR TRADERS		AHMEDABAD	668395.38			153674.04	193572.74	195431.32	
AMAN TOOLS		HIMATNAGAR	6692.94				6692.94		
AMBICA AUTO PA	RTS	AHMEDABAD	2950.00			2213.68	736.32		
AMBICA TRADERS	6	VADAJ	15562.32			8542.74		7019.58	
AMBICA TRADING	COMPANY-MARU	DARIAPUR	11888.98					5977.18	
1									•

MONTHLY PARTY WISE PURCHASE

માસ દરમ્યાિન કયા પાર્ટીને કેટલા માલની રકમની ખરીદી કરવામાં આવી તેની રિપોર્ટ જોવા માટે આ મેનુ નો ઉપયોગ કરવામાં આવે છે.

कोनसे मास मे कोनसी पार्टीके पाससे कितने माल की खरीदी की गइ उसका रिपोर्ट देखने के लिए इस मेनु का उपयोग किया जाता है।

Monthly cumulative amounts of purchase from all parties can be viewed & analysed through this reports.

From Date	To Date		For Party	For	City		<u>S</u> how	<u>E</u> xcel	Press F1 Fo	•
01/04/2020	14/11/2020						<u>P</u> rint	E-Mail	Alt+S For Sh	
For State	For Item		For Category	For Sa	lesman	1	Close	P <u>d</u> f	Alt+C To Clos	se Report
		-					<u>V</u> ideo	<u>W</u> -App	Alt+E To VIE	W In Excel
Name		City		Tota		Apr	May	Jun	July	Aug
PERFECT HARDWA	RE AND ELECTRIC	PADA	ANA-GHANDHDA	55891.00						55891.00
R.S.OVERSEAS		LUDI	HIYANA	818151.00				81937.00	391982.00	64844.00
UMIYA TRADING (COMPANY	AHN	IEDABAD	54192.00				22987.00	12868.00	531.00
SHRINATH TRADIN	G	AHN	IEDABAD	22833.00				7611.00		15222.00
MAHAVIR PLAST		AHN	IEDABAD	128702.00					91381.00	37321.00
MAHAVEER STEEL	UDYOG	JAIPU	JR	335669.00				128042.00	39155.00	71682.00
ARIHANT TOOLS A	ND HARDWARE	AHN	IEDABAD	16701.00				1260.00	12314.00	3127.00
NOVA METAL INDU	JSTRIES	AHN	IEDABAD	79402.00				9499.00	10620.00	59283.00
MADHAV SALES CO	ORPORATION	AHN	IEDABAD	4248.00					4248.00	
VIJAY HARDWARE	AGENCY	DAR	IYPUR	126653.00				48816.00	42007.00	7764.00
SHREE RAM PIPE F	ITTING STORES	AHN	IEDABAD	35848.00				17867.00		6582.00
CROMPTON ASBES	STOS PACKING CO	AHN	IEDABAD	9362.00				9362.00		
KIRAN ENTERPRISI		DAR	IYPUR	448.00					448.00	
RAJEEV METAL INI	OUSTRIES	LUDI	HIYANA	39942.00					39942.00	
MAHAKALI SANITA	TION	AHN	IEDABAD	12026.00				6908.00	2012.00	
NEW WAVE INDUS	TRIES	JALA	NDHAR	266465.00					168056.00	
KARMA WELDING	AND SAFETY	AHN	IEDABAD	333729.00				107801.00	55459.00	101062.00
SHREE PARSHWA	NTERPRISE	AHN	IEDABAD	76252.00				36238.00	19942.00	14266.00

PARTY - ITEM DATE WISE MONTHLY SALE

આ રિપોટમા કઇ પાર્ટીને કઇ તારીખે કેટલુ વેચાણ કારવામા આવેલ છે. તેનો માસીસ તથા વર્ષીક રિપાર્ટ જોવા અથવા તેની પ્રિન્ટ કરવા માટે આ મનુ નો ઉપયોગ કરવામા આવે છે.

इस रिपोट में कोनसी पार्टीको कोनसी तारीख को बिकरी करनेमें आया है। उस का मासीक या वाषीरक रिपोथ देखनेके लिए इस मेनु का उपयोग करनेमें आता है।

This reports is made on special requirement for a customer to get the total quantity of sales of each product to a particular party within a month as well as total quantity with rate and amount of the sales done to him.

From Date	To Date		For Party	For	City	<u>S</u> how	<u>E</u> xcel	Press F1 Fo		
01/04/2020	14/11/2020					<u>P</u> rint	E-Mai <u>l</u>	Alt+P To PR		
For State	For Item		For Category	For Sa	lesman	<u>C</u> lose	P <u>d</u> f	Alt+C To Clo		
						<u>V</u> ideo	<u>W</u> -App	Alt+E To VIE	±W In Excel	
ltem		Wt	Nos	Tot Kg	Rt	Amt	01	02	04	_
1 PANT BRUCH		1	36.00	36.00	6.00	254.88				
1 PANT BRUCH		1	24.00	24.00	7.50	212.40			24.00	
1 PANT BRUCH	/E SA SA SA SA SER WITH HANDLE SER WITH HANDLE SER WITH HANDLE	1	2.00	2.00	30.00	70.80	2.00			
1 PVC FOOT VALVE	A A A A ER WITH HANDLE ER WITH HANDLE ER WITH HANDLE	1	477.00	477.00	40.00	11087.28	50.00	102.00		
1 PVC HAMMER		1	20.00	20.00	95.00	1345.20				
1 RAJKOTI ORMBA		1	22.00	22.00	33.00	856.68	12.00		10.00	
1 RAJKOTI ORMBA		1	98.00	98.00	34.00	3931.76			20.00	
1 RAJKOTI ORMBA		1	10.00	10.00	35.00	413.00				
1 RAJKOTI ORMBA		1	34.00	34.00	36.00	1444.32				
1 SLEDGE HAMME	R WITH HANDLE	1	12.00	12.00	78.00	1104.48				
1 SLEDGE HAMME	R WITH HANDLE	1	12.00	12.00	80.00	1132.80				
1 SLEDGE HAMME	R WITH HANDLE	1	36.00	36.00	82.00	3483.36			6.00	
1 SLEDGE HAMME	R WITH HANDLE	1	18.00	18.00	84.00	1784.16				
1 SLEDGE HAMME	R WITH HANDLE	1	8.00	8.00	85.00	802.40				
1 SLEDGE HAMME	R WITH HANDLE	1	12.00	12.00	88.00	1246.08				
1 SLEDGE HAMME	R WITH HANDLE	1	72.00	72.00	145.00	7145.14				
1 SLEDGE HAMME	R WITH HANDLE	1	12.00	12.00	238.00	1853.54	12.00			
1 SLIDING T-HAND	LE IMPACT	1	1.00	1.00	5200.00	2147.60				

PARTY-ITEM DATE WISE MONTHLY PURCH

આ રિપોટમા કઇ પાર્ટી પાસેથી કઇ તારીખે કેટલી ખરીદી કારવામા આવેલ છે. તેનો માસીસ તથા વર્ષીક રિપાર્ટ જોવા અથવા તેની પ્રિન્ટ કરવા માટે આ મનુ નો ઉપયોગ કરવામા આવે છે.

इस रिपोट में कोनसी पार्टीको कोनसी तारीख को खरीदी करनेमें आया है। उस का मासीक या वाषीरक रिपोथ देखनेके लिए इस मेनु का उपयोग करनेमें आता है।

This reports is made on special requirement for a customer to get the total quantity of purchase of each product to a particular party within a month as well as total quantity with rate and amount of the purchase done from him.

From Date	To Date	For	Party	For City	Show		<u>E</u> xcel		ess F1 For I	
01/04/2020 14	/11/2020				<u>P</u> rint		E-Mail	1 111	+S For Shov +P To PRIN	
For State	For Item	For Ca	ategory	For Salesman	<u>C</u> lose		P <u>d</u> f	Alt-	+C To Close	e Report
					<u>V</u> ideo		<u>W</u> -App	Alt-	+E To VIEW	/ In Excel
Item	Wt	Nos	Tot K	Rt	Amt	02	03	07	08	09
PURCHASE A/C	X90001		(
0 rajkoti ormba	1	225.00	225.00	30.00	7965.00		225.00			
0 rajkoti ormba	1	75.00	75.00	33.00	2920.50		75.00			
0/MS HOSE PIPE CLIP	1	100.00	100.00	9.00	743.40					
00 RAJKOTI ORMBA	1	225.00	225.00	32.00	8496.00		225.00			
00 RAJKOTI ORMBA	1	75.00	75.00	35.00	3097.50		75.00			
000 RAJKOTI ORMBA	1	50.00	50.00	43.00	2537.00		50.00			
1 ABS BALL COCK SET	1	6.00	6.00	108.00	290.56	6.00				
1 AIR VALVE	1	18.00	18.00	100.00	807.12					
1 BALL COACK	1	50.00	50.00	57.50	1357.00				50.00	
1 BALL PAIN HAMMER	1	39000.00	39000.00	0.05	2301.00					
1 BLACK PISTON AIR VA	LVE 1	50.00	50.00	22.00	1298.00			50.00		
1 BRASS BALL VALVE	1	36.00	36.00	195.00	4141.80					
1 BRASS BALL VALVE	1	6.00	6.00	355.00	1256.70					
1 CHEKA NUT BALL CO	CK 1	50.00	50.00	7.00	156.94					
1 CROSS PAIN HAMMER	1	120.00	120.00	41.25	5841.00					120.00
1 DANKI DIVALVALI	1	5.00	5.00	400.00	798.00					
1 GI BEND	1	10.00	10.00	42.00	495.60					

PARTY-CATG MONTHLY SALES / PURCHASE

આ રિપોર્ટમા કાયા મહીનામા કેટેગરી વાઇઝ કેટલા માલ નુ વેચાણ કરીયુ છે તેનો રિપોટ જોવા અથવા પ્રિન્ટ કરાવા માટે આ મનુ નો ઉપોયોગ કરવામા આવે છે.

इस रिपोटमे कोनसे माहीनेमे केटेगरी वाइझ कितनेमे मालका बिकरी किया है। उस का रिपोट देखनेके लिए इस मेनु का उपयोग करनेमे आया है।

This reports shows monthly analysis of a financial year of quantity of items sold within a category for each month. It has monthly as well as total sum of quantity within the given tiem period for each category as well as each item.

From D	ate	To Date	For	Party	F	For City		Show	<u>E</u> xcel	Press F1 For	
01/04/2020		14/11/2020						<u>P</u> rint	E-Mai <u>l</u>	Alt+S For Sho	
For Sta	ate	For Item	For C	ategory	For	Salesmar		Close	P <u>d</u> f	Alt+C To Close	e Report
								<u>V</u> ideo	<u>W</u> -App	Alt+E To VIEV	V In Excel
ltem	Wt			Nos	Tot Kg	Rt	Amt	Jul	Aug	Sep	Oct
A01433	A ON	NE TOOLS CENTER - AI	NAND								
E157	DE N	IEERS		80.00						80.00	
E001	GEN	ERAL		2.00					1.00	1.00	
E010	ULTF	ra fast		240.00					240.00		
Total :				322.00					241.00	81.00	
A00164	AAII	MATA ENTERPRISES -	DAHEJ								
E130	AMN	ЛS		12.00					12.00		
E072	BELT	0		2.00			2.00				
E105	CUT	KING		3.00						3.00	
E157	DE N	IEERS		421.00			199.00	9.00	39.00	45.00	129.00
E168	DE N	IEERS 1		5.00				5.00			
E068	FINE			24.00				[T			24.00
E001	GEN	ERAL		258.00			175.00	20.00	41.00	10.00	12.00
E024	JK			140.00			140.00				
E067	KT			162.00				60.00		102.00	
E015	KUN	DAN		132.00				120.00		12.00	
E050	MAN	IOR		31.00				31.00			
E012	PF			6.00				6.00			

PARTY-CATG MONTHLY PURCHASE

આ રિપોર્ટમા કાયા મહીનામા કેટેગરી વાઇઝ કેટલા માલ નુ ખરીદી કરી છે તેનો રિપોટ જોવા અથવા પ્રિન્ટ કરાવા માટે આ મનુ નો ઉપોયોગ કરવામા આવે છે.

इस रिपोटमे कोनसे माहीनेमे केटेगरी वाइझ कितनेमे मालका खरीदी किइ है। उस का रिपोट देखनेके लिए इस मेनु का उपयोग करनेमे आया है।

This reports shows monthly analysis of a financial year of quantity of items purchased within a catgegory for each month. It has monthly as well as total sum of quantity within the given tiem period for each category as well as each item.

From D	ate	To Date	For	Party	For 0	City	3	Show	<u>E</u> xcel	Press F1 Fo Alt+S For Sh	•	
01/04/2020		14/11/2020						<u>P</u> rint	E-Mail	Alt+P To PRI		
For Sta	ate	For Item	For Ca	ategory	For Sale	sman	<u>(</u>	Close	P <u>d</u> f	Alt+C To Clo		
							2	<u>V</u> ideo	<u>W</u> -App	Alt+E To VIE	W In Excel	
Item	Wt			Nos	Tot Kg		Amt	Ju	ıl Aug	Sep	Oct	_
A00612	A. V.	ENTERPRISES - JALAN	IDHAR									
E136	V.R			26734.08					26734.08			
Total :				26734.08					26734.08			
A00951	A.K.I	NTERNATINOL - MUM	IBAI									
E010	ULTF	ra fast		15007.36					3254.56	11752.80		
E034	ULTF	RA TOUCH		1742308.99		4343	99.82	548869.6	7 261727.15	497312.35		
Total :				1757316.35		4343	99.82	548869.6	7 264981.71	509065.15		
A00688	A.S.V	VADZATIA & CO AHI	MEDABAD									
E139	SN		DZATIA & CO AHMEDABAD			12	81.12	3543.8	8			
Total :						12	81.12	3543.8	8			
A00626	AASI	HIRWAD ENTERPRISES	WAD ENTERPRISES -									
E062	VOM	RWAD ENTERPRISES -		39121.72					8644.68	30477.04		
Total :				39121.72					8644.68	30477.04		
A01424	ACC	URTE BARCODE SYSTE	MS -									
E001	GEN	ERAL		2301.00					2301.00			
Total :				2301.00					2301.00			
A00888	AKAS	SH AGENCY - AHMEDA	ABAD									
E038	FREE	MANS		7080.00					7080.00			, •

DEPRICIATION CHART

આપણી માલ મિલકત પર કેટલો ધસારો થયો તેની રિપોર્ટ જોવા માટે આ મેનુ નો ઉપયોગ કરવામાં આવે છે.

अपनी माल मिलकत पर कितना धसारा हुआ उसकी रिपोर्ट देखने के लिए इस मेनु का उपयोग किया जाता है।

At the time of final reports this calculation is very essential for a businessman to show the depreciation applicable to all his assets within the year. Calculating depreciation of each asset differently is a headache so this report is very usefull to get the cumulative as well as detailed depreciation of each asset within a financial year.

			DE	P SOLU	ITIONS			
			D	epriciation	Chart			
			From: 01/	Apr/2014 To	: 31/Mar/2	015		
Particulars	Perc	Opening	Apr_oct	Total	Depr1	Oct- <mark>M</mark> ar	Depr2	Total
CAR AC	0	141525	3000	144525	0	6940	0	0
MOBILE	0	9031	0	9031	0	0	0	0
SCOOTER ACTIVA	0	0	0	0	0	66690	0	0
SCOOTER JUPITER	0	0	56265	56265	0	0	0	0
PRINTER A/C	0	2520	0	2520	0	0	0	0
Total:	0	153076	59265	212341	0	73630	0	0

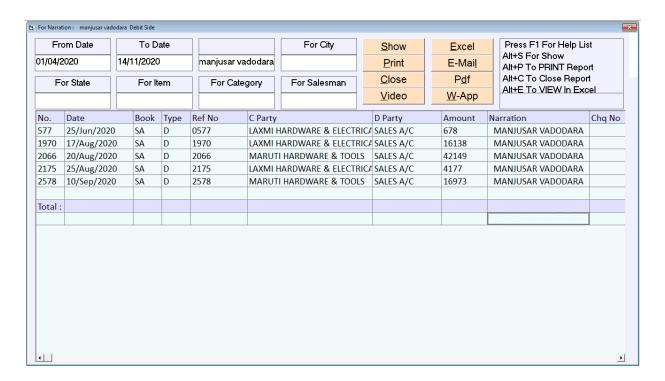
VIDEO LINK :- https://youtu.be/7okzeQaOCGo

NARRATION WISE REPORT

કઇ એન્દ્રીમાં કઇ રિમાર્ક લખેલ છે. તે જોવા માટે આ મેનુ નો ઉપયોગ કરવામાં આવે છે.

कोनसी ऐन्टरी मे कोनसी रिमार्क लिखी गइ है उसकी रिपोर्ट देखने के लिए इस मेनु का उपयोग किया जाता है।

All the entries having a selective Carrier (remarks) can be filtered & viewed through this report.



VIDEO LINK :- https://youtu.be/P-sYUpbDOlg

TRANSPORT REPORT

કયા ઢાનસપોર્ટ દ્રારા કઇ પાર્ટીને કયા બીલ નંબરનો માલ કેટલા પાર્સલ તથા કયા એલ.આર. નંબર દ્રારા તે માલ મોકલવામાં આવ્યો તેની રિપોર્ટ જોવા માટે આ મેનુ નો ઉપયોગ કરવામાં આવે છે.

कोनसे ढान्सपोर्ट दारा कोनसी पार्टी को कितनी रकम का माल भेजा गया है। उसकी रिपोर्ट निकालने के लिए इस मेनु का उपयोग किया जाता है।

All the entries having a selective Carrier (Remarks) can be filtered & viewed through this report.

		TES	TING C	OMP	ANY	
	B		LAXMI CENTE			S
			NINAGAR, AH			
			ort Report : S			
			01/Apr/2020			
Party	Date	B.No	Net Amt	Parcle	Lr No	Transport
SAHJANAND ENTERPRISE	02-Jun-20	4	24535.00	1.00		NARYAN PERIJI
ANJANI ENTERPRISE	02-Jun-20	15	84960.00	2.00		GHANSHYAM ROADWAYAS
BHAGWATI SALES AGENCIE	02-Jun-20	17	47852.00	1.00		KUTCH HIGHWAY TRANSPORT CO
B.R.ENTERPRISE-S-	02-Jun-20	19	11127.00	4.00		MAA MODHESHWARY
OMKAR ENTERPRISE	02-Jun-20	33	10985.00	5.00		JAMNAGAR TRANSPORT CO.
BHAGWATI SALES AGENCIE	03-Jun-20	54	21870.00	1.00		KUTCH HIGHWAY TRANSPORT CO
BHAVANI TOOLS	03-Jun-20	70	4615.00	2.00		NARYAN PERIJI
B.R.ENTERPRISE-S-	03-Jun-20	76	12945.00	3.00		MAA MODHESHWARY
SHREE NAGNESHWARI KRU	04-Jun-20	90	22891.00	4.00		китсн
ANJANI ENTERPRISE	04-Jun-20	98	14868.00	1.00		GHANSHYAM ROADWAYAS
SHIVAM ENTERPRIES	05-Jun-20	115	28883.00	1.00		G.DALABHAI
B.R.ENTERPRISE-S-	08-Jun-20	145	10389.00	1.00		MAA MODHESHWARY
ANANT DAVE & COMPANY	08-Jun-20	163	640.00	1.00		JAMNAGAR TRANSPORT CO.
SHREE AMBICA TRADERS	08-Jun-20	174	6065.00	1.00		SHIVAM TRANSPORT
UMIYA TRADING CO	08-Jun-20	176	9298.00	2.00		SHIVAM TRANSPORT
BHAGWATI SALES AGENCIE	09-Jun-20	185	23916.00	5.00		KUTCH HIGHWAY TRANSPORT CO
LAXMI TRADING COMPANY	09-Jun-20	186	14521.00	5.00		SHREE UMA TRANSPOR
SHIV ENTERPRISE	09-Jun-20	199	17573.00	1.00		КИТСН
KIRI DINESHKUMAR MULCI	10-Jun-20	216	22091.00	1.00		DIAMOND TRANSPOT SERVICE
Total :			390024.00	42.00		

VIDEO LINK :- https://youtu.be/P-sYUpbDOIg

ITEM WISE GP REPORT

 क्रिया पर केटली ग्रीस नही थयी तेनी रिपोर्ट कीवा माटे आ मेनु ઉपयोगी छे

 कोनसी आइटम पर कितना ग्रोस नफा किया गया उसकी रिपोर्ट देखने के लिए इस मेनु का

 उपयोग किया जाता है।

Gross Profit for all or selected Items calculated through their sales figures and purchase costs can be viewed through this report.

From Date	To Date	For Party		For City	<u>S</u> l	now	<u>E</u> xcel		F1 For Help	o List			
01/06/2020 3	0/06/2020					rint	E-Mail		For Show To PRINT R	eport			
For State	For Item	For Category		For Salesman		ose	P <u>d</u> f	Alt+C	Alt+C To Close Report				
						deo	<u>W</u> -App	Alt+E	To VIEW In	Excel			
Item Name	Unit	Op.Qty	Value	In Qty	Value	Out Qty	Value	Cl. Qty	Value	Profit			
0 RAJKOTI ORMBA	NOS	151.00	0.00	0.00	0.00	94.00	3967.16	57.00	3967.16	3967.16			
00 RAJKOTI ORMBA	NOS	-232.00	0.00	0.00	0.00	22.00	960.52	-254.00	960.52	960.52			
000 RAJKOTI ORMBA	NOS	35.00	0.00	0.00	0.00	2.00	165.20	33.00	165.20	165.20			
1 ABS BALL COCK SET NOS		-168.00	0.00	0.00	0.00	28.00	2643.20	-196.00	2643.20	2643.20			
1 AIR IMPACT WRENC	H NOS	4.00	0.00	0.00	0.00	3.00	32015.76	1.00	32015.76	32015.76			
1 AIR VALVE	NOS	-316.00	0.00	0.00	0.00	72.00	2124.00	-388.00	2124.00	2124.00			
1 BRASS BALL VALVE	NOS	-18.00	0.00	0.00	0.00	6.00	1486.80	-24.00	1486.80	1486.80			
1 BRASS BALL VALVE	NOS	24.00	0.00	32.00	4248.00	6.00	1026.60	50.00	6637.50	230.10			
1 C I TAPER COCK	NOS	358.00	0.00	0.00	0.00	42.00	3299.28	316.00	3299.28	3299.28			
1 C.P EX.NIPPLE	NOS	139.00	0.00	0.00	0.00	72.00	2463.84	67.00	2463.84	2463.84			
1 CLAW HAMMER	NOS	-79.00	0.00	0.00	0.00	40.00	3398.40	-119.00	3398.40	3398.40			
1 CROSS PAIN HAMME	R NOS	-180.00	0.00	120.00	5841.00	6.00	354.00	-66.00	-3212.55	61.95			
1 DANKI DIVALVALI	NOS	-1004.00	0.00	0.00	0.00	30.00	4567.50	-1034.00	4567.50	4567.50			
1 DANKI FLAUNCHVAL	I NOS	-194.00	0.00	0.00	0.00	60.00	9135.00	-254.00	9135.00	9135.00			
1 FARMER CHISEL	NOS	-778.00	0.00	0.00	0.00	24.00	991.20	-802.00	991.20	991.20			
1 HAMMER C/L	NOS	-492.00	0.00	0.00	0.00	12.00	934.56	-504.00	934.56	934.56			
1 HOSE COLLER	NOS	-97.00	0.00	25.00	102.78	25.00	114.32	-97.00	-398.79	11.54			
1 HOSE CONNECTOR	NOS	-140.00	0.00	75.00	313.92	75.00	342.95	-140.00	-585.98	29.03			

VIDEO LINK :- https://youtu.be/qxGbcBWsM50

BILL WISE GP REPORT

કયા બીલ પર કેટલો ગ્રોસ નક્રો થયો તેની રિપોર્ટ જોવા માટે આ મેનુ ઉપયોગી છે.

कोनसे बील पर कितना ग्रोस नफा मिला उसकी रिपोर्ट देखने केलिए इस मेनु का उपयोग किया जाता है।

This is very Important report showing gross profit occurred in each or selective bill calculating the sales Amount & purchase costs of the item sold through that bill.

F	rom Date		To Date	For Party	For City	<u>S</u> how	<u>E</u> xcel	Press F1 For		
01/04/	2020	10/0	6/2020			<u>P</u> rint	E-Mail	Alt+S For Sho Alt+P To PRIN		
F	or State		For Item	For Category	gory For Salesman		P <u>d</u> f	Alt+C To Clos	e Report	
						<u>V</u> ideo	<u>W</u> -App	Alt+E To VIEW In Excel		
VNo.	BNo	Book	Date	Party	City	State	SALE-Amt	Cost	G.P.	
1	0001	SA	02/Jun/2020	KRISHNA ENTERPRISE	BHARUCH	GUJARAT	22350.67	18819.03	3531.64	
2	0002	SA	02/Jun/2020	SHREE GHANSHYAM T	OC DARIAPUR	AHMEDABAD	18913.52	6643.87	12269.65	
3	0003	SA	02/Jun/2020	AMIT TOOLS CORPORA	ATI DARIYPUR	AHMEDABAD	2246.72	2022.05	224.67	
4	0004	SA	02/Jun/2020	SAHJANAND ENTERPR	RISE RAVAPAR	GUJARAT	24534.56	19098.98	5435.58	
5	0005	SA	02/Jun/2020	JAY TOOLS & HARDWA	ARE DARIYPUR	GUJARAT	2282.12	853.75	1428.37	
6	0006	SA	02/Jun/2020	JAGRUTI SALES	IDAGAH	GUJARAT	4956.00	0.00	4956.00	
7	0007	SA	02/Jun/2020	BHAGVATI TRADING C	ON DAHEJ	GUJARAT	30604.02	13386.14	17217.88	
8	0008	SA	02/Jun/2020	S S TRADERS	AHMEDABAD	GUJARAT	3229.47	2486.54	742.93	
9	0009	SA	02/Jun/2020	GENERAL TOOLS & HA	ARE AHMEDABAD	AHMEDABAD	11680.56	10057.07	1623.49	
10	0010	SA	02/Jun/2020	MAHAVIR ENTERPRISE	AHMEDABAD	GUJARATE	8154.72	1444.91	6709.81	
11	0011	SA	02/Jun/2020	SHIVAM TRADING CO	DARIYPUR	GUJARAT	1232.27	1088.05	144.22	
12	0012	SA	02/Jun/2020	OM SAI TRADERS	AHMEDABAD	GUJARAT	13030.12	9823.85	3206.27	
13	0013	SA	02/Jun/2020	AKSHAR TRADERS	AHMEDABAD	GUJARAT	26868.32	22476.06	4392.26	
14	0014	SA	02/Jun/2020	AKSHAR TRADERS	AHMEDABAD	GUJARAT	949.90	1024.48	-74.58	
15	0015	SA	02/Jun/2020	ANJANI ENTERPRISE	ANKLESHWER	gujarat	84960.48	53498.31	31462.17	
16	0016	SA	02/Jun/2020	AAI MATA ENTERPRIS	ES DAHEJ	GUJARAT	21681.15	11521.64	10159.51	
17	0017	SA	02/Jun/2020	BHAGWATI SALES AGE	N(GANDHIDHAM	kutch	47852.11	6318.90	41533.21	
18	0018	SA	02/Jun/2020	SHIV SHAKTI TOOLS -S	ON GHATLODIA	AHMEDABAD	2168.54	1952.12	216.42	
19	0019	SA	02/Jun/2020	B.R.ENTERPRISE-S-	ANKLESHWAR	GUJARAT	11127.40	12683.40	-1556.00	

VIDEO LINK :- https://youtu.be/qxGbcBWsM50

DISC PERC WISE SALES

કયા પાર્ટીને કેટલું ડિસ્કાઉન્ટ આપેલ છે. તેની માસિક કે વાર્ષિક રિપોર્ટ જોવા માટે આ મેનુ નો ઉપયોગ કરવામાં આવે છે.

कोनसी पार्टी को कितना डिस्काउन्ट दिया गया है। उसकी मासिक या वार्षिक रिपोर्ट निकालने के लिए इस मेनु का उपयोग किया जाता है।

Total items sold within a date range are done with different discount structures as per the trade requirements. This report shows the summary of items sold under different discount percentages along with the party names.

ts - Discount Wise SALEs Report								■ X
From Date	To Date		For Party	For City		<u>S</u> how	<u>E</u> xcel	Press F1 For Help List
01/04/2020	04/06/2020					<u>P</u> rint	E-Mai <u>l</u>	Alt+S For Show Alt+P To PRINT Report
For State	For Item		For Category	For Salesman	7	<u>C</u> lose	P <u>d</u> f	Alt+C To Close Report
			<u> </u>			<u>V</u> ideo	<u>W</u> -App	Alt+E To VIEW In Excel
Party		Disc	A.Disc	Amo	unt	S.Man		_
SHIVAM TRADERS		0	0	2282	2.12	S002 SATISH VA	DODARA	_
SHIVAM TRADERS		60	0	5116	5.48	S002 SATISH VA	DODARA	
SHIVAM TRADERS		75	0	1082	2.66	S002 SATISH VA	DODARA	
SHIVAM TRADERS		78.81	0	5810).77	S002 SATISH VA	DODARA	
AAI MATA ENTERPR	ISES	0	0	7469	9.40	s003 RAJESH SU	JRAT	
AAI MATA ENTERPR	ISES	45	0	554	1.43	s003 RAJESH SU	JRAT	
AAI MATA ENTERPR	ISES	60	0	8958	3.56	s003 RAJESH SU	JRAT	
AAI MATA ENTERPR	ISES	70	0	3674	1.52	s003 RAJESH SU	JRAT	
AAI MATA ENTERPR	ISES	72	0	1024	1.24	s003 RAJESH SU	JRAT	
ANJANI ENTERPRISE		0	0	14868	3.00	s003 RAJESH SU	JRAT	
ANJANI ENTERPRISE		18	0	3773	3.64	s003 RAJESH SU	JRAT	
ANJANI ENTERPRISE		66	0	81186	5.84	s003 RAJESH SU	JRAT	
B.R.ENTERPRISE-S-		0	0	24072	2.00	s003 RAJESH SU	JRAT	
BHAGVATI TRADING	COMPANY	0	0	21388	3.68	s003 RAJESH SU	JRAT	
BHAGVATI TRADING	COMPANY	20	0	1399	9.02	s003 RAJESH SU	JRAT	
BHAGVATI TRADING	COMPANY	60	0	7816	5.32	s003 RAJESH SU	JRAT	
KRISHNA ENTERPRIS	SE	0	0	1274	1.40	S003 RAJESH SU	JRAT	
KRISHNA ENTERPRIS	72	0	20253	20253.52 S003 RAJESH SURAT				
KRISHNA ENTERPRIS	SE	75	0	822	2.75	S003 RAJESH SU	JRAT	v

VIDEO LINK :- https://youtu.be/P-sYUpbDOIg

SR NO FIND

જો કોઇ કંપની એવી વસ્તુ નૂ Production કરતી હોય જેમા Serial No આવતો હોય જેમ કે, કોઇ મોબાઇલ કંપની IMEI No કે કોઇ પણ નંબર જેનાથી કોઇ આઇટમ ની જાણકારી મેળવી શકાય કે તે આઇટમ ક્યારે તથા કયા બીલમાં અને કઇ પાર્ટીને આપવામાં આવેલ છે.

जो कोइ कंपनी अेसी वस्तु का प्रोडकशन करती हौ उस का सेरीलि नो आता हौ जेसेकी कोइ मोबाइल कंपनी मिि नो याक कोइ भी नंबर जेससे कोइ आइटम की जनकारी मिलसकती है। वो अइटम कब ओर कोनसे बिलमे ओर कोनसी पार्टी के देने मे आइ है। वो देख सकते है।

If sales details of a item sold along with a particular serial number is to be traced for guarantee purpose then this report is very usefull to track date and partyname of customer as well as date and purchase details of that particular serial number.

F	rom Da	ıte	ТоЕ	ate	Sr No	For City	Shov	v <u>E</u> xcel	Press F1 Fo			
01/04	/2020		14/11/202	0			Prin	E-Mail	Alt+S For She Alt+P To PRII			
	For Stat	e	For	tem	For Category	For Unit	<u>C</u> los	e P <u>d</u> f	Alt+C To Clos	Close Report /IEW In Excel		
							<u>V</u> ide	<u>W</u> -App	Alt+E TO VIE	W In Excel		
No	Bk	Date		Party		In Qty	Out Qty Sr.I	lo. Item		Unit		
4	PU	01/Ju	un/2020	A.S.WAI	OZATIA & CO.	24.00	0.00 .	6 WALL H	ANGERS	NOS		
9	PU	01/Ju	un/2020	MILLAN	PLASTIC INDUSTRIES	200.00	0.00 .	6MM WA	LL PLUG	PACKET		
10	PU	01/Ju	un/2020	ARUN T	RADING COMPANY	25.00	0.00 .	JASTI KHII	JASTI KHILA			
10	PU	01/Ju	un/2020	ARUN T	RADING COMPANY	4.00	0.00 .	KHILI 14G		PACKET		
10	PU	01/Ju	un/2020	ARUN T	RADING COMPANY	4.00	0.00 .	KHILI 10G		NOS		
10	PU	01/Ju	un/2020	ARUN T	RADING COMPANY	2.00	0.00 .	3/4 TAKES	6	PACKET		
10	PU	01/Ju	un/2020	ARUN T	RADING COMPANY	2.00	0.00 .	KHILI 17G		PACKET		
14	PU	01/Ju	un/2020	SHIVAM	SALES	50.00	0.00 .	FIX 5/16X	FIX 5/16X7/16			
14	PU	01/Ju	un/2020	SHIVAM	SALES	10.00	0.00 .	RING 7/1	6X9/16	NOS		
14	PU	01/Ju	un/2020	SHIVAM	SALES	50.00	0.00 .	FIX 10X11		NOS		
14	PU	01/Ju	un/2020	SHIVAM	SALES	20.00	0.00 .	FIX 24X26		NOS		
14	PU	01/Ju	un/2020	SHIVAM	SALES	40.00	0.00 .	FIX 8X9		NOS		
17	PU	01/Ju	un/2020	SHRI SH	YAMJI IMPEX	10.00	0.00 .	14 CUT 0	F MACHINE	NOS		
17	PU	01/Ju	un/2020	SHRI SH	YAMJI IMPEX	144.00	0.00 .	14 PRUNI	NG SHERARS	NOS		
114	PU	01/Ju	un/2020	CHAWL	A TRADERS	2028.00	0.00 .	3X16 -16	UF	NOS		
114	PU	01/Ju	un/2020	CHAWL	A TRADERS	2028.00	0.00 .	5X19 -19	UF	NOS		
1	SA	02/Ju	un/2020	KRISHNA	A ENTERPRISE	0.00	200.00 .	5.5 MM F	ISS	NOS		
1	SA	02/Ju	un/2020	KRISHNA	A ENTERPRISE	0.00	100.00 .	6 MM DR	ILL	NOS		
1	SA	02/Ju	un/2020	KRISHNA	A ENTERPRISE	0.00	100.00 .	4 MM DR	ILL	NOS		

VIDEO LINK: https://youtu.be/P-sYUpbDOlg

OTHER DETAIL REPORT

આ રિપોટની અંદર કઇ તારીખની અંદર કઇ પાર્ટીને કરેલ ઢન્જેક્શની અંદર પાર્ટી કરવામા આવેલ વેચાણની Qty, assi val, net amt આ રિપોટ ની અંદર દર્શવવામા આવેલ છે.

इस रिपोट के अंदर कोनसी तारीख़के अंदर कोनसी पार्टीको किया हुआ दन्जेकशनकी अंदर पोर्टीको करनेमे आइ बिकरीकी Qty, assi val, net amt इस रिपोट के अंदर देखनेको मिलता है।

This reports shows details of sales such as voucher number, partyname, quantity, rate and amount etc for the particular details entered during doing that sales entry.

Other D	letail Report											
F	rom Date	To Date	For Party	Othe	er Detail		Show	<u> </u>	Excel		F1 For Help List	
01/04	/2020	14/11/2020					<u>P</u> rint	D	elete		For Show To PRINT Report	
	For State	For Item	For Category	Eor S	alesman		Close		Pdf		To Close Report	
	OI State	Tornem	1 of Calegory	1013	alesinaii	-	Video	V	V-App	Alt+E	To VIEW In Excel	
							<u></u>		- , , , bb			
No	Date	Party				Qty	/ A	ssi Val	Net	Amt D	tl	4
1	02/Jun/2020	KRISHNA ENTER	KRISHNA ENTERPRISE			455.00	18	941.25	2235	51.00		
2	02/Jun/2020	SHREE GHANSH	SHREE GHANSHYAM TOOLS -NEW-			40.00	160	028.40	1893	14.00		
3	02/Jun/2020	AMIT TOOLS CO	AMIT TOOLS CORPORATION			20.00	1	904.00	224	47.00		
4	02/Jun/2020	SAHJANAND EN	SAHJANAND ENTERPRISE			482.00	20	792.00	2453	35.00		
5	02/Jun/2020	JAY TOOLS & HA	JAY TOOLS & HARDWARE			31.00	1	934.00	228	82.00		
6	02/Jun/2020	JAGRUTI SALES	JAGRUTI SALES			2.00	4:	200.00	495	56.00		
7	02/Jun/2020	BHAGVATI TRAI	DING COMPANY			540.00	0.00 25935		3060	04.00		
8	02/Jun/2020	S S TRADERS				61.00	0 2922.75		322	29.00		
9	02/Jun/2020	GENERAL TOOL	S & HARDWARE			148.00	9898.78		1168	81.00		
10	02/Jun/2020	MAHAVIR ENTE	RPRISE			205.00	05.00 6910.77		815	55.00		
11	02/Jun/2020	SHIVAM TRADII	NG CO			16.00 10			123	32.00		
12	02/Jun/2020	OM SAI TRADE	RS			67.00	110	042.50	1303	30.00		
13	02/Jun/2020	AKSHAR TRADE	RS			167.00	24	976.40	2686	68.00		
14	02/Jun/2020	AKSHAR TRADE	RS			40.00		805.00	95	50.00		
15	02/Jun/2020	ANJANI ENTERF	PRISE		1	1501.00	72	000.40	8496	60.00		
16	02/Jun/2020	AAI MATA ENTE	RPRISES			452.00	18	373.85	2168	81.00		
17	02/Jun/2020	BHAGWATI SAL	ES AGENCIES			111.00	40	552.61	4785	52.00		
18	02/Jun/2020	SHIV SHAKTI TO	OLS -SOMABHAI-			75.00	1	894.60	210	69.00		
19	02/Jun/2020	B.R.ENTERPRISE	-S-			62.00	9.	430.00	1112	27.00		

PENDING PAPER ROLL STOCK

આ રિપોટ ખાશ કરીને પેપર રોલના ઢરેડર માટે બાનાવવા મા આવેલ છે.જેની આંદર પેપર રોલ ના GSM અને તેના નામ પ્રમાણે કેટલુ in તયુ છે, કેટલુ out તયુ છે અને હાલ કેટલા પેપટ રોલ નો સ્ટોક છે તે આ રિપોટ મા જોઇ શકાય છે.

ये रिपोट खाश करके पेपर रोलके ढरेडर के लिए बाननेमे आया है। जीसके अंदर पेपर रोल का GSM ओर उस का नाम अनुसार कितना in हुआ, कितना out हुआ ओर अभी कितने पेपर रोल का स्टोक है वो आप इस रिपोट मे देख शकते ह।

This is a special requirement wise made report showing total inward / outward and the pending quantity of particular size of paper roll to judge the perfect stock on hand and fulfill the supply required by the customer.

Fron	n Date	Т	o Date	For Party	For Cit	У	<u>S</u> ho	N	<u>E</u> xcel		ess F1 For I		
01/04/20	For State Catg Item Cd 001	02/06/2	2020				<u>P</u> rin	t	<u>D</u> elete		+S For Shov +P To PRIN		
For	State	F	or Item	For Category	For Sales	man	<u>C</u> los	е	P <u>d</u> f	Alt-	+C To Close	Report	
							<u>V</u> ide	0	<u>W</u> -App	Alt-	+E To VIEW	In Excel	
Catg	Item Cd		Item Name			Unit			Qty	ln	Out		
E001	10000442	2	0 RAJKOTI O	RMBA		NOS			75.00	1.00	75.00		_
E001	10000442	2	0 RAJKOTI O	RMBA		NOS		2	25.00	1.00	225.00		
E001	1000575	5	0/MS HOSE	PIPE CLIP		NOS		1	.00.00	1.00	100.00		
E001	10000443	3	00 RAJKOTI	ORMBA		NOS			75.00	1.00	75.00		
E001	10000443	3	00 RAJKOTI	ORMBA		NOS		1	.00.00	1.00	100.00		
E001	10000443	3	00 RAJKOTI	ORMBA		NOS	S		25.00	1.00	225.00		
E001	10000444	4	000 RAJKOT	I ORMBA		NOS			50.00	1.00	50.00		
E001	1000415	7	000-1/4 HO	SE PIPE CLIP GOLDEN		NOS		2	50.00	1.00	250.00		
E001	10001033	2	1 BALL PAIN	HAMMER		NOS	OS		39000.00		39000.00		
E001	1000100	1	1 CROSS PA	IN HAMMER		NOS		1	20.00	1.00	120.00		
E001	10000242	2	1 DANKI DIV	/ALVALI		NOS			5.00	1.00	5.00		
E001	10000970	0	1 GOLDEN O	CLAMP		PACKET		1	.00.00	1.00	100.00		
E001	10000970	0	1 GOLDEN C	CLAMP		PACKET		2	00.00	1.00	200.00		
E001	1000378	7	1 HOSE CLIP	WHATE		NOS		1	.00.00	1.00	100.00		
E001	1000378	7	1 HOSE CLIP	WHATE		NOS		6	00.00	3.00	1800.00		
E001	1000378	7	1 HOSE CLIP	WHATE		NOS		8	00.00	1.00	800.00		
E001	1000378	7	1 HOSE CLIP	WHATE		NOS		20	00.00	1.00	2000.00		
E001	10002408	8	1.1/2 C.P EX	(.NIPPLE		NOS		1	08.00	1.00	108.00		
E001	1000240	8	1.1/2 C.P EX	(NIPPLE		NOS		6	00.00	1.00	600.00		